Welcome! Name a feeling that surfaces when you hear the word data? (Drop answer in the chat)

Setting the Stage for Data Conversations

Unlocking the Power of Data to Drive Student Success

GRAD Partnership Community of Practice January 23, 2025

THE GRAD **Partnership**

Advancing Student Success Systems



Our Mission

Partnering with communities to use **high-quality student success systems** so that schools are empowered to graduate all students ready for the future.

THE GRAD **PARTNERSHIP**

Advancing Student Success Systems

GRAD Partnership Organizing Members



What You'll Gain

- Proven tools and strategies to foster data-driven decision-making.
- Insights on centering student experiences in your improvement work.
- Practical approaches to designing, testing, and refining solutions.
- A collaborative space to reflect, learn, and grow.

Facilitation Team



Jazmin Fermin Network for College Success

Data Strategist



Andrea Cortes
Network for College Success

Transformation Coach



GRAD Partnership Community Members

Welcome!

In the chat, please share your name, organization, and location.

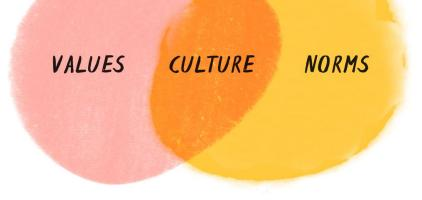


Community Agreements

- We, not me: Share stories and air time
- Accept non-closure
- Chatham house rule: Use the ideas, keep details in the community
- Share to learn

THE GRAD

• Make room for joy





Values are the beliefs, philosophies, and principles that drive a group.



Norms are the ground rules that dictate how people interact.



Culture is the interaction between the two; the beliefs and the behaviors of the group.

THE GRAD PARTNERSHIP

Advancing Student Success Systems

STUDENT SUCCESS TEAM REFLECTION AND ACTION PLANNING TOOL

	Communit	y of Practice I	Learning Arc	2024 - 2025
	Q (46.23	Laverage Buildent Constant Machiner Machiner solitetter Machiner solitetter Machiner solitetter michae solitetter	Q Ker 20	Reflect on Impact and Adopt Delastric-as and march ad active active and reports address where is a starting
	Adaptive Analy	als, Response and Impr	overnant Systems for S	
	Helietis Dota Mentri dudint progress ang antibiang and analytics of database and analytics advances to gaste antibiotics advances to gaste	0	Take Action Denity Deers, and makenets on act action and reasons in address one unitit	Aut 24
•	ou'll Gain Proven tools and st Insights on centerir			
	Practical approache A collaborative spac			iolutions.
:	unity Agreements We, not me: Share s Accept non-closure			
	Chatham house rui Share to learn Make room for joy	e: Use the ideas, ke	ep details in the co	ommunity

Advancing Student Success Systems

THE GRAD

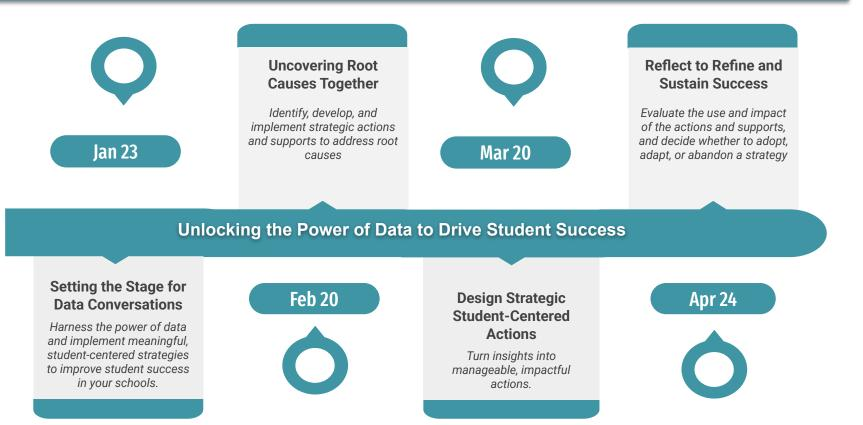
PARTNERSHIP

THE GRAD

Team Reflection and Action Planning Tool

1

Community of Practice Learning Arc 2025



THE GRAD

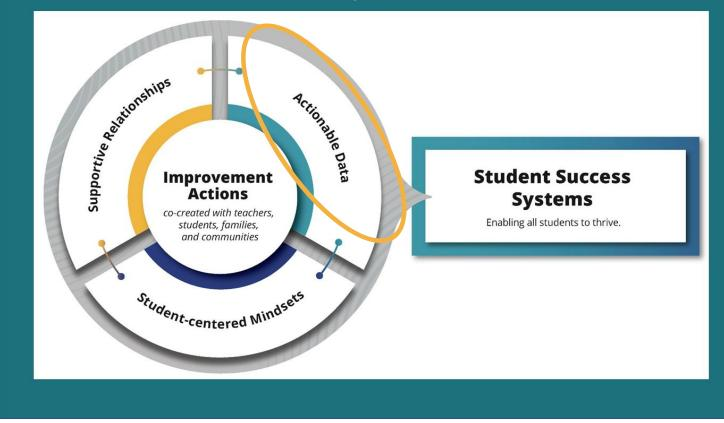
PARTNERSHIP

Data Conversations for Student Success Systems

THE GRAD PARTNERSHIP

Advancing Student Success Systems

Enabling Conditions



Student Success Systems are Next Generation Early Warning / On-Track Systems



Engaging and supporting all students so they can graduate on a pathway to postsecondary success

THE GRAD

PARTNERSHIP

02 HOLISTIC, REAL TIME, ACTIONABLE DATA

This data encompass:

 Research-based indicators such as attendance, course grades, and grade point averages that can predict key secondary student outcomes, including on-time, earned grade promotion; high school graduation; and college and career readiness and attainment.

These indicators are continually available throughout the school year in as real time as possible, are available at the student and teacher level, and are actionable by schooland district-level personnel.

- Information about student well-being, belonging, school connectedness, and experiences in their classrooms.
- Insights from teachers, school staff, students, and families/caregivers.

These indicators help us,

- Progress monitor
- Quantitative and qualitative data
- Strategic and effective actions
- Evaluate
- Modify or change them as needed

What is Data for?

ഫ്	6
<u>ଟ</u> =	
Q =	
[Q]	
	_

Data for Accountability

- School ratings
- Educator Evaluations
- Common lens with which educators view data
- Data for outcomes

THE GRAD



Data for Improvement

- Student data that informs PLC practice
- Non-evaluative
- Shared
- Improvement of practice



Data for Transformation

- Undergird both Accountability & Improvement data
- Least served students in every school (who are they & what are their experiences & outcomes)
- Transformational of self, community, culture

How often are you having data conversations in your school?

Where do those data conversations happen?



Waterfall Chat

How would you describe the data conversations you have in your school?



NCS Core Values of Practice Driven Data

Data strategy is a **social process** – the data is only as good as the **learning that supports it**.

THE GRAD **PARTNERSHIP**

Advancing Student Success Systems

ATLAS Protocol

- Encourages openness and reflection
- Allows for observation before action
- Gives us the permission to be curious
- Helps us work through our assumptions
- Helps refine the actions we take

Process



Silent data review - 5 minutes

Describe the data (what do you see?) - 5 minutes

• I see that our latinx boys have an avg. 85% which is lower attendance than other student groups

Wonderings and assumptions (what does the data suggest?) - 8 minutes

• I am wondering how are our latinx boys are experiencing school environment

Implications for our team (what does this mean for our work?) - 5 minutes

• Schedule focus group with latinx boys who have low attendance

Data




# Student ID 👳	Student Name 👳	Gender	\Xi Race 📼	ELL	÷ DL	👳 Attendance Range 👳	# Current Avg GPA 👳	# # of Fs \Xi	GPA Range 👳	9th Grade Status 👳
4565733	Student AA	М	Asian	No	No	50- <mark>8</mark> 5	3.3	0	3.0-3.4	3.0+ GPA
4565746	Student A	F	African-American	No	No	96-100	3.8	0	3.5-4.0	3.0+ GPA
4565760	Student H	М	Caucasian	No	No	85-90	3.8	0	3.5-4.0	3.0+ GPA
4565790	Student J	М	Hispanic	No	No	50-85	3.3	0	3.0-3.4	3.0+ GPA
5002508	Student E	F	African-American	No	No	90-96	0.3	3	<2.0	2 Fs
5003577	Student I	F	Asian	No	No	0-50	1.5	1	<2.0	1 F
5003588	Student G	м	African-American	No	No	50-85	1.5	1	<2.0	1 F
5009434	Student C	F	African-American	Yes	No	85-90	2.5	0	2.5-2.9	No Fs
5017824	Student B	м	Hispanic	No	Yes	50-85	0	4	<2.0	2 Fs

Waterfall Chat

How might you use this protocol with your team?





Data for Transformation

"Efforts to use data for improvement begin to create a culture where educators take data for accountability as a given, but where **data for improvement becomes a core part of the culture** ... It is a mistake to focus solely on either function for data ... committing to using data for improvement requires committing to **openness, reflectiveness,** and some amount of **risk-taking** on the part of leaders who must be **willing to learn alongside** their systems and schools."



Advancing Student Success Systems

"Practice-Driven Data: Lessons from Chicago's Approach to Research, Data, and Practice in Education",

Share in the chat...



What is a main takeaway from today or possible next step you are considering?



Share Your Feedback!





Grad Partnership Community of Practice

Thank you for being part of our community - and for offering honest feedback and input to help us shape our future meetings.

https://bit.ly/GPCOP24-25

Looking forward...

Register for Feb 20 CoP: Session 2: Leverage Student-Centered Mindsets

Subscribe to our newsletter for the latest CoP details!

Check us out on X @GRADpartners



Thank you!

THE GRAD **PARTNERSHIP**

Advancing Student Success Systems